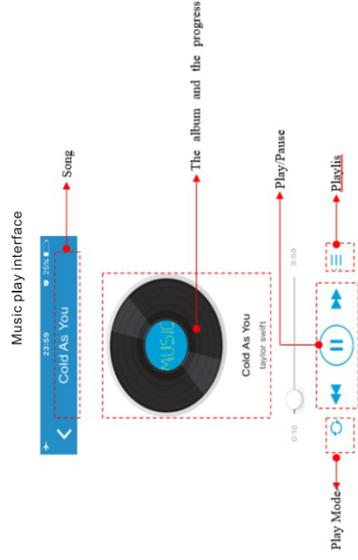




Uvoznik za Srbiju:
 Trgovina Matejić d.o.o.
 Birčaninova 1, 37000 Kruševac, Srbija
 tel./fax.: +381 37 44 71 70
 e-mail: info@matejic.rs

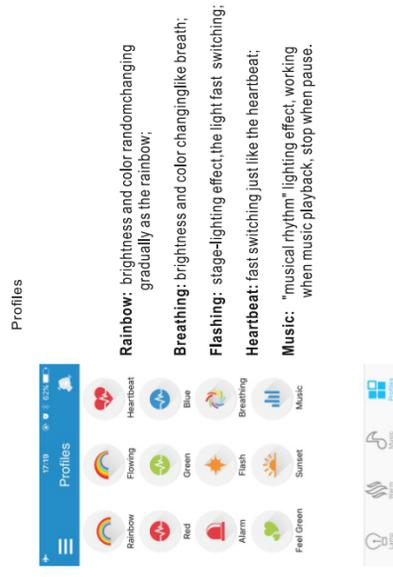
M205502, M205440, M205439 BT LED ceiling lamp

7 II .Main User Interface



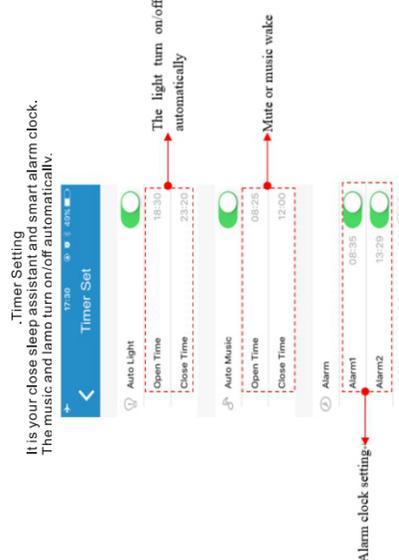
Tips: IOS system, non-iTunes music have none "Musical Rhythm" lighting effect.

8 II .Main User Interface



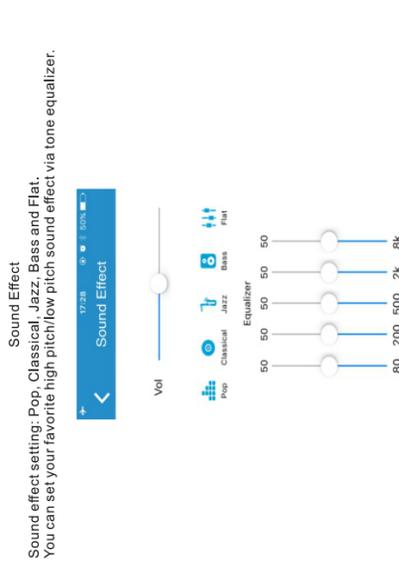
Rainbow: brightness and color randomchanging gradually as the rainbow.
Breathing: brightness and color changinglike breath;
Flashing: stage-lighting effect,the light fast switching;
Heartbeat: fast switching just like the heartbeat;
Music: "musical rhythm" lighting effect, working when music playback, stop when pause.

9 II .Main User Interface



Tips: The function automatic work even when the Bluetooth disconnected.

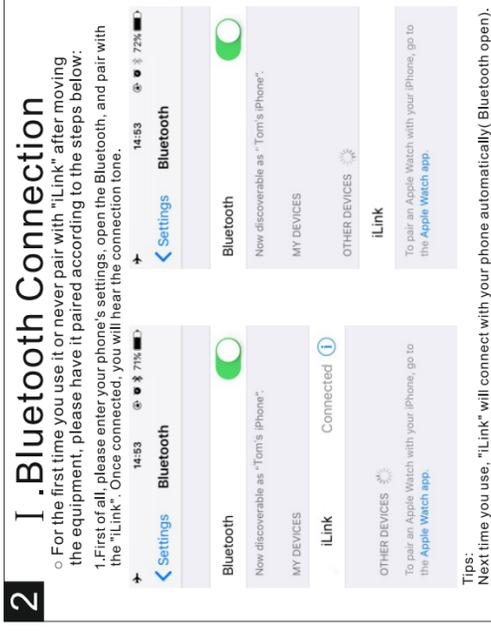
10 II .Main User Interface



Sound effect setting: Pop, Classical, Jazz, Bass and Flat.
 You can set your favorite high pitch/low pitch sound effect via tone equalizer.



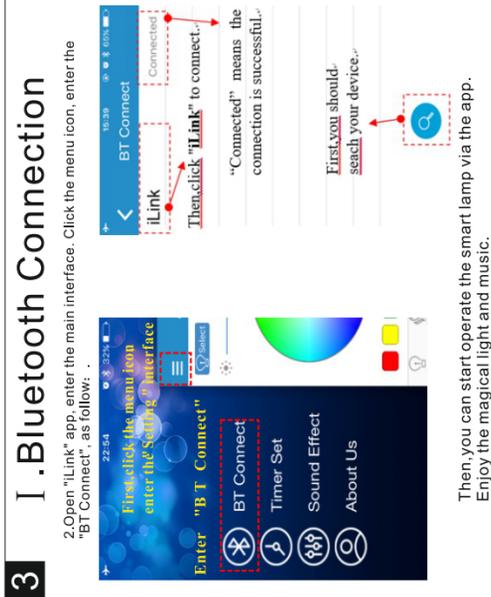
Google Play App Store
 Scan the QR-Code download APP.



2 I .Bluetooth Connection

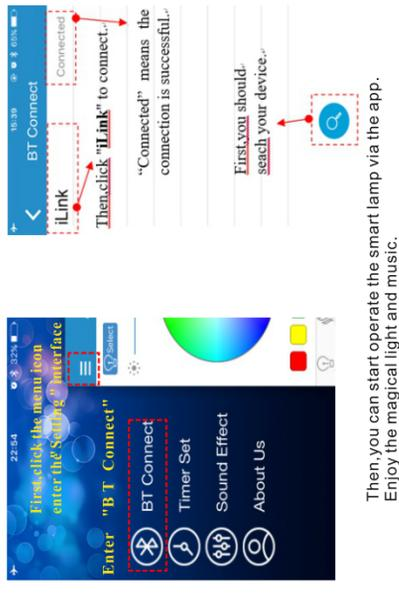
For the first time you use it or never pair with "iLink" after moving the equipment, please have it paired according to the steps below:
 1.First of all, please enter your phone's settings, open the Bluetooth, and pair with the "iLink". Once connected, you will hear the connection tone.

Tips:
 Next time you use, "iLink" will connect with your phone automatically(Bluetooth open).

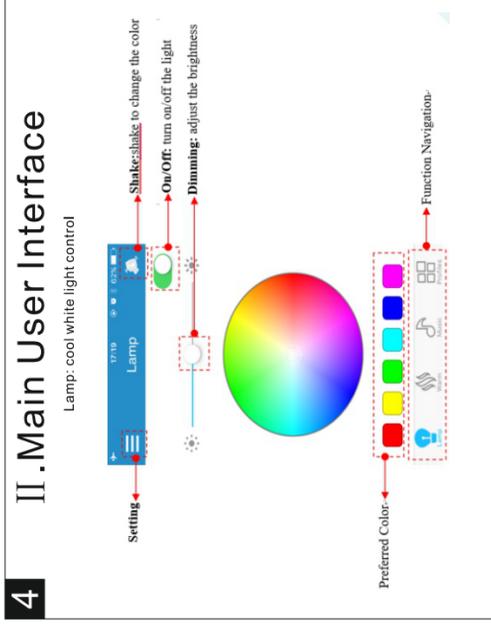


3 I .Bluetooth Connection

2.Open "iLink" app, enter the main interface. Click the menu icon, enter the "BT Connect", as follow.

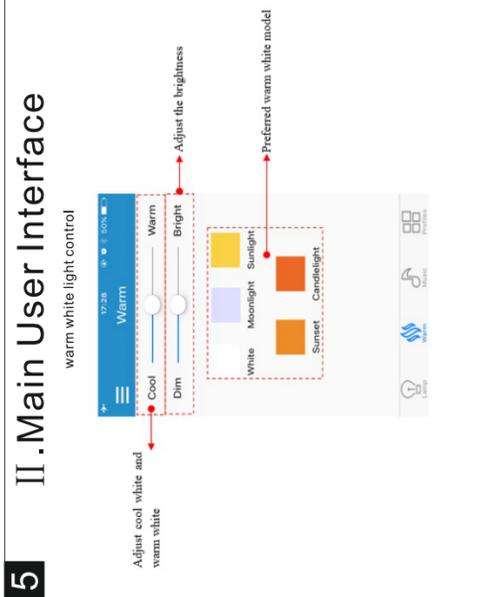
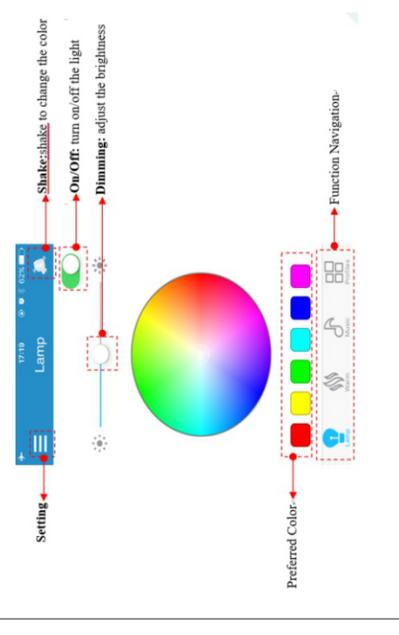


Then, you can start operate the smart lamp via the app.
 Enjoy the magical light and music.



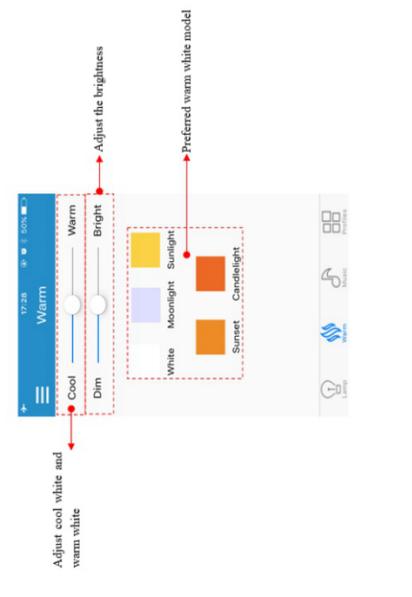
4 II .Main User Interface

Lamp: cool white light control



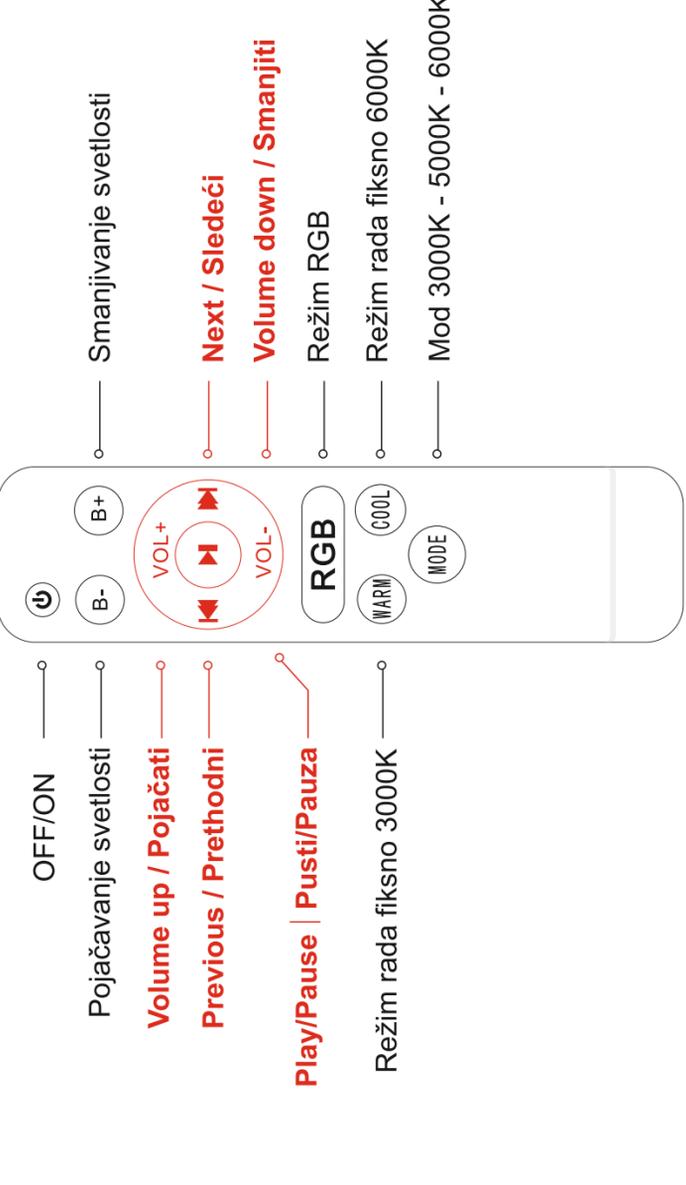
5 II .Main User Interface

warm white light control



6 II .Main User Interface

When you use the lamp for the first time, please enter your phone's settings, open the Bluetooth, and pair the "iLink". Then, enjoy your favorite music. Only iTunes Player is support musical rhythm,the color flashing with the music.



OFF/ON

Pojačavanje svetlosti

Volume up / Pojačati

Previous / Prethodni

Play/Pause | Pusti/Pauza

Režim rada fiksno 3000K

Režim rada fiksno 6000K

Režim rada fiksno 3000K

Režim rada fiksno 6000K

Režim rada fiksno 3000K

Režim rada fiksno 6000K

Režim rada fiksno 3000K

Smanjivanje svetlosti

Next / Sledeći

Volume down / Smanjiti

Režim RGB

Režim rada fiksno 6000K

Režim rada fiksno 5000K - 6000K

Režim rada fiksno 3000K

Režim rada fiksno 6000K

Režim rada fiksno 3000K

Režim rada fiksno 6000K

Režim rada fiksno 3000K